



VIBES: Valuing Irish Blue Ecosystem Services

Daniel Norton, Stephen Hynes, John Boyd
24th November 2015











Rationale for this Study

- Ecosystem services are the "the benefits humans derive from nature" (MEA, 2005)
- EU 2020 Biodiversity Strategy
 - Target 2 aims for the maintenance and restoration of ecosystems and their services by 2020
 - Action 5 of Target 2: each member state will map their ecosystems and their services by 2014 and assess the economic value of such services by 2020 known as Mapping and Assessment of Ecosystems and their Services (MAES)









Rationale for this Study

- Marine Strategy Framework Directive (MSFD, 2008)
 - Aims to protect and restore, if needed, the marine environment by 2020
- Harnessing Our Ocean Wealth" (HOOW, 2012)
 - Action 15 is to "Promote further research into economic values of marine biodiversity and ecosystem services to ensure best practice planning and management of the ocean resource"







Previous Work

- Bullock et al. (2010) Benefits and costs of biodiversity in Ireland
- Hynes et al. (2013) used the value transfer methodology to estimate the value of ecosystem services in Galway Bay
- Ecosystem Services Assessment Frameworks
 - MEA (MEA, 2005)
 - UKNEA (NEA UK, 2011)
 - TEEB (Kumar, 2010)
 - CICES (Haines-Young and Potschin, 2010)









CICES V4.3

- Common International Classification of Ecosystem Services (CICES) framework
- Originally proposed by Haines-Young and Potschin, 2010, and has been developed further by EEA and UN System of Environmental-Economic Accounting
- Using latest version, CICES V4.3 to identify, quantify, value and map where possible the significant coastal, marine and estuarine ecosystems in Ireland. Reference year: 2012



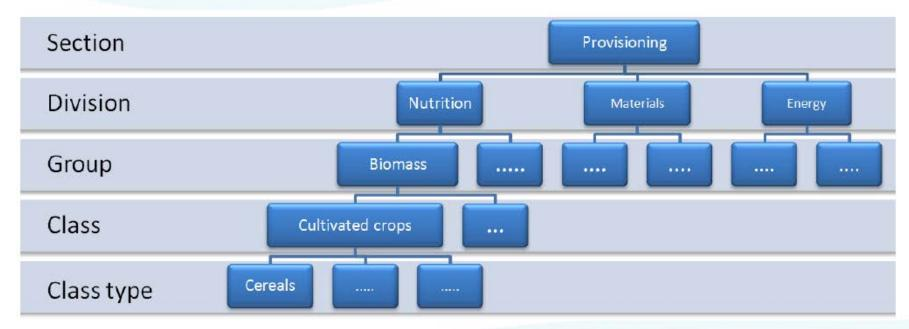






CICES V4.3

Section ⇒ Division ⇒ Group ⇒ Class



Haines-Young and Potschin (2013)









CICES V4.3

CICES Framework		
Section	Division	VIBES Examples
Provisioning	Nutrition	Capture fisheries, aquaculture
	Materials	Seaweed, genetic material
	Mediation of waste	Wastewater treatment
	Mediation of flows	Storm and flood protection,
Regulation &		erosion control
Maintenance	Maintenance of physical,	Habitat protection, carbon
	chemical, biological conditions	sequestration, pest and disease
		control
Cultural	Physical and intellectual	Recreation, aesthetic views,
	interactions	education, science, heritage
	Spiritual, symbolic and other	Symbolic, religious, existence,
	interactions	bequest values









- Followed the method used by Gerritsen & Lordan (2014) of using the Scientific, Technical and Economic Committee for Fisheries, (STECF) data for landings of capture fisheries
- Prices based on mean of those reported in Gerristan and Lordan (2014) and the Stock Book (2013)
- STECF data only for EU landings so used ICES data to identify non-EU landings. Blue whiting made up 95% of non-EU catch in ICES Areas VI & VII









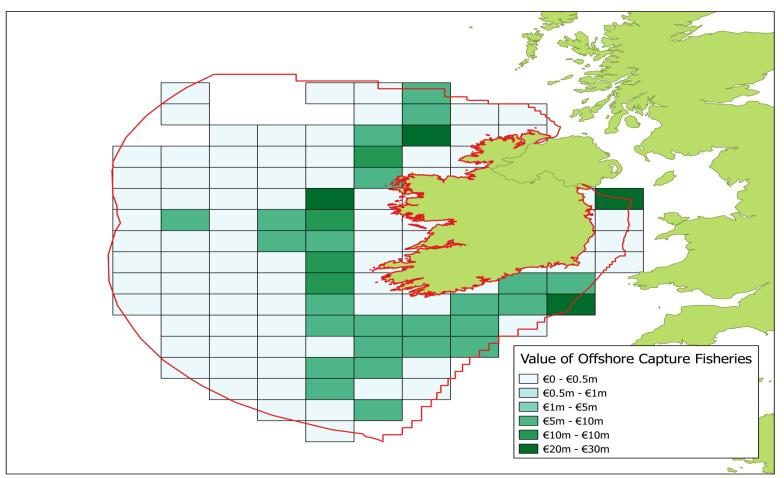
- STECF spatial data was available on spatial scale of ICES statistical rectangles (0.5° latitude by 1.0° longitude)
- Based on logbook and VMS data so only data from boats over 15 m was used
- Estimated landings from offshore capture fisheries was 449,848 tonnes valued at €405,991,000









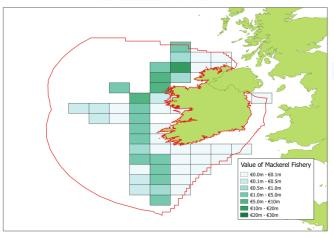


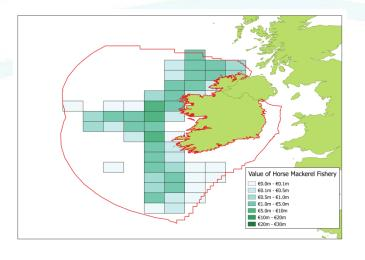


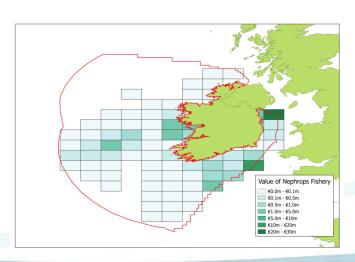


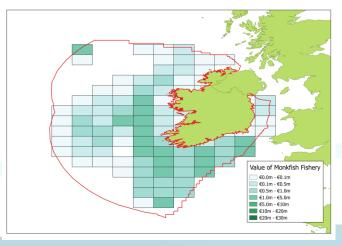




















Aquaculture – Provisioning ES

- Three largest aquaculture sectors
 - Salmon (€81,387,560)
 - Oysters (€35,762,180)
 - Mussels (€11,132,440)
- Total value estimated at €128,711,470 for 35,627 tonnes production
- Data for quantities and values are taken from STECF data for aquaculture
- Mapping of ES based on SFPA production areas for shellfish and salmon farm licenses from DAFM

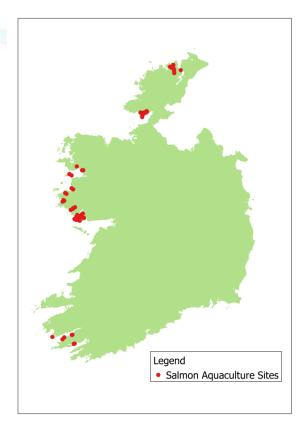


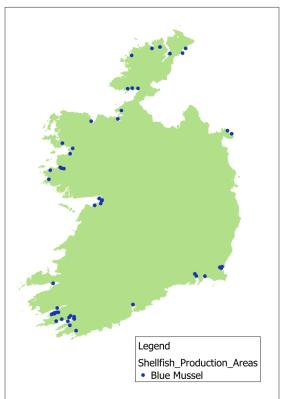


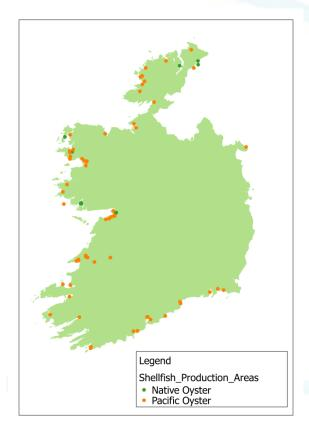




Aquaculture – Provisioning ES















Wastewater – Regulating ES

- Wastewater is treated to various levels (sometimes) before being discharged to the coastal environment
- Using data from EPA from both licensing files and annual environmental reports was able to estimate the discharge to coastal and estuarine waters for 140 agglomerations in Ireland









Wastewater – Regulating ES

- Hernández-Sancho et al. (2010) estimated the shadow prices for treatment of different constituents of wastewater (BOD, N and P) based on operational costs
- Prices per kg removed for water reuse (2012 prices)
 - €0.068/kg BOD
 - €30.81/kg Nitrogen
 - €93.28/kg Phosphorous
- Estimated value of waste treatment €311m

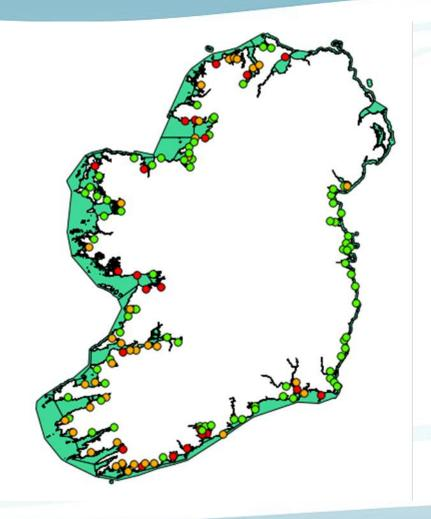








Wastewater – Regulating ES



- : UWWTplant_Locations
- No Treatment
- Primary
- Secondary
- Teritary











Future Work

- Cultural Services
 - Recreation meta-analysis
 - Aesthetic view (Hedonic Model)
 - Science/Education
- Undertake demonstrations of ES assessment at local and regional level
- Explore options for integrating ES assessments into current policy framework









Thank you for your attention Any questions or ideas or comments? Daniel.D.Norton@nuigalway.ie

http://www.nuigalway.ie/semru/valuing ecosyst em services.html





